



Q4ESHRE at a glance



05 Education



08Publications



10 Guidelines



12 Research & Data Collection



14 Accreditation & Certification



16 Financial Report



18 People



Dear Members,

The year 2014 was the 30th anniversary of ESHRE and I could hardly have imagined a more successful year to mark this occasion.

When Bob Edwards founded ESHRE in 1984, his idea was to build a European society with its own Annual Meeting, journals and training events.

And now, 30 years later, I am proud to see that these activities are not only well established, but also reflect the leadership of our Society in reproductive science and medicine.

Our Annual Meetings are the world's largest congresses in the field, our Campus events provide training for about 2000 specialists every year and our journals were ranked number 1 and 2 in the fields of reproductive biology and obstetrics and gynaecology in 2014.

The treatment of infertility is a recent field of medicine which evolves quickly and needs more and more recognised and trained specialists. This trend encouraged the Society to develop certification programmes which would allow recognition of the skills and knowledge of clinicians. After our certification programme for embryologists, which attracts more candidates every year, and the introduction of certification for reproductive endoscopic surgeons (ECRES), the launch of a certification programme for nurses and midwives working in ART in 2014 demonstrates the dynamism of the Society and demand for highly qualified staff in our field.

Supporting excellence in reproductive science and medicine has indeed become one of ESHRE's objectives when developing any new project. I thus wish to highlight the research grant programme, another project launched in 2014, which I am extremely proud of. The ESHRE grant scheme will operate every two years in support of research projects in the field of human reproduction and embryology. A research project on fertility preservation from the UK and Italy was awarded the first grant of the scheme in 2016.

The range of activities organised by ESHRE is so large that I can hardly mention them all in this introduction. This annual report will give you a good overview of what ESHRE did in 2014.

Let me finish by thanking all the people involved in the Society, who are a the heart of ESHRE's success. By giving their time and effort, they helped make ESHRE flourish and fulfil its motto of "People moving science, science moving people".

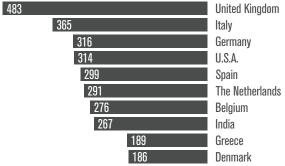
ESHRE AT A GLANCE

United Kinadom 483 365 Italy 316 Germany U.S.A. Spain 276 Belaium India Greece Denmark



THE LEADING SOCIETY IN REPRODUCTIVE SCIENCE AND MEDICINE

TOP 10 - GLOBAL MEMBERSHIP



The USA and India are the leading non-European countries with 314 and 267 members.

respectively 483, 365 and 316 members.

ESHRE membership has steadily grown from 349 in 1985 to 6495 in 2014. In 2014, 450 additional members joined ESHRE, an increase of 7,45% in one year. ESHRE attracts members from many specialties

linked to reproductive medicine, including andrology,

embryology, endocrinology, genetics or medical ethics. Around 10% of ESHRE members are lab technicians.

ESHRE members in 2014 were drawn from more than

110 countries, with European members accounting

for 68% of the global membership. The UK, Italy and

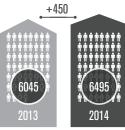
Germany were the three top European countries, with





I ESHRE MEMBERS

nurses or counsellors.





I ABOUT ESHRE

The European Society of Human Reproduction and Embryology (ESHRE) is an international non-profit organisation whose main objective is to promote the study of reproductive science and medicine and the diagnosis and treatment of infertility.

ESHRE was founded in 1984 by Robert Edwards and Jean Cohen who perceived the need for a European organisation dedicated to human reproduction, with its own journal, Annual Meeting and education scheme.

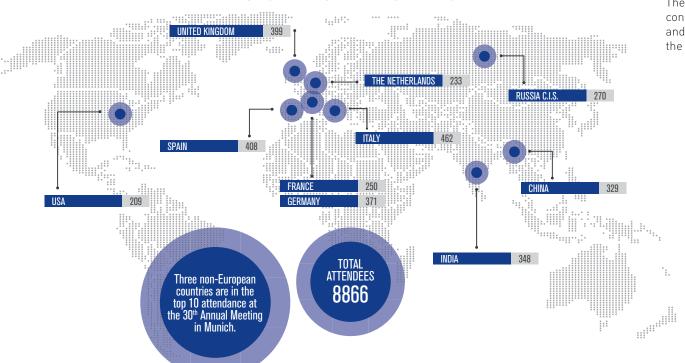
ESHRE is based on the idea that reproductive medicine is dependent on both scientific and clinical knowledge.

ESHRE develops a wide range of activities which reflect the ambitions of the Society in education, research and clinical medicine. With steady growth since 1984, the Society now comprises more than 6500 members and has become the leading society in reproductive science and medicine.

02 EDUCATION

I ANNU

TOP 10 ATTENDANCE AT THE ANNUAL MEETING



LIFE-LONG LEARNING AND CONTINUING EDUCATION IN REPRODUCTION

I ANNUAL MEETING

ESHRE's 2014 Annual Meeting - the Society's 30th - was staged in Munich, Germany from 29 June to 2 July 2014. With 8866 in attendance, the ESHRE congress is now clearly established as the world's major and best attended event in reproductive science and medicine.

The 2014 congress confirmed the international appeal of the congress and that participants from outside Europe are more and more represented: non-Europeans represented 41% of the attendance and Europeans 59%.



02 EDUCATION

I SUNDAY 29 JUNE 2014: PRECONGRESS • – COURSES

Fourteen Precongress Courses were organised in Munich, attracting 2001 delegates in total. The best attended courses were the SIG Embryology, SIG Early Pregnancy and Reproductive Endocrinology and SIG Reproductive Genetics courses with respectively 412, 344 and 202 delegates.

I MONDAY 30 JUNE TO WEDNESDAY 2 JULY 2014: MAIN SCIENTIFIC PROGRAMME

The main scientific programme staged 248 oral presentations and 600 posters. The programme was based on a scored selection made from 1454 abstracts submitted by the deadline of 1st February.

I IN THE NEWS

ESHRE Annual Meetings have built their reputation on the scientific quality and innovation of the selected abstracts. A small selection of this research is presented every year to the international press. In Munich eight abstracts were selected for the press programme, including large-scale trials and smaller studies of public interest. Among the highlights of 2014 were results from the TROPHY study, which showed that outpatient hysteroscopy before IVF does not significantly affect IVF results. A 30-year follow-up of fertility patients in the USA found no link between fertility drugs and gynaecological and breast cancers.



PCC01: Targeting and Managing Special Patient Groups - including hands-on workshop in trophectoderm biopsy

Organised by Paramedical Group



PCC03: Time-lapse monitoring in the ART lab

Organised by SIG Embryology



PCC05: The ethics of gamete donation and information sharing

Organised by SIG Ethics and Law



PCC07: Fertility-Sparing Surgery in malignant and benign conditions

Organised by SIG Reproductive Surgery



PCC09: Academic Authorship programme -The A to Z of research: Doing a study, presenting a poster, giving a talk, writing it up

By Editors of Human Reproduction Journals



PCC11: The contribution of endocrinology & early pregnancy management to the success of an ART center

Organised by SIGs Early Pregnancy and Reproductive Endocrinology



PCC13: Of stem cells and gametes: more similarities than differences?

Organised by SIG Stem Cells



PCC02: Treating the man with evidence based medicine

Organised by SIG Andrology



PCC04: The fallopian tube and reproductive function

Organised by SIG Endometriosis



PCC06: On seeking and finding the evidence

Organised by SIGs Psychology and Counselling & Safety and Quality in ART



PCC08: Practical applications of clinical and basic science genetics to reproductive medicine

By ASRM Exchange course



PCC10: Fertility preservation in women: Facts and dilemmas

Organised by Middle East Fertility Society Exchange course



PCC12: The current status of PGD and PGS

Organised by SIG Reproductive Genetics



PCC14: New generation patients

Organised by TF Management of Fertility Units, SIG Psychology and Counselling and Fertility Europe



• ESHRE'S 30TH ANNIVERSARY LOGO

EDUCATION

I THE BEST OF ASRM AND ESHRE

The third edition of the "Best Of" meeting organised jointly by ESHRE and the ASRM took place in Cortina D'Ampezzo, Italy, from 27 February to 1 March 2014 with 259 participants. Highlights of the meeting included a presentation by Swedish gynaecologist Mats Brännström on a series of nine uterine transplantations undertaken at the University Hospital of Gothenburg. Brännström stated that seven out of the nine women had begun regular cycles two months after surgery.

I CAMPUS EVENTS ·-

ESHRE Campus courses offer great opportunities for life-long learning and continuing education in reproduction. Fifteen Campus events were organised in 2014 in different European countries and in all disciplines represented by ESHRE's Special Interest Groups (SIGs).

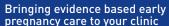
The total number of participants was 1075, and the best attended Campus course was "Making OHSS a complication of the past: State-of-the-art use of GnRH agonist triggering", organised by SIG Endocrinology in Thessaloniki, Greece, with 149 delegates.



A NEW CHAIR FOR THE PARAMEDICAL BOARD

Helen Kendrew, matron at Bath Fertility Centre in the UK, took over as Chair of the Paramedical Board, following Helle Bendtsten. Helen's term will last until July 2016. The Paramedical Board organised or co-organised four Campus events in 2014.





11-12 December 2014 Copenhagen, Denmark



(3) (#)

(+-



03 PUBLICATIONS

VOLUME 20, NUMBER 1 JAN / FEB 2014 human reproduction reproduction reproduction reproduction reproduction reproduction reproduction reproduction reproduction reproduction

ALWAYS AIM FOR THE TOP

I IMPACT FACTORS

With impact factors of 8.657 and 4.585 respectively, Human Reproduction Update and Human Reproduction both topped the categories of Obstetrics and Gynaecology and Reproductive Biology and were ranked 1 and 2.

MHR: Basic Science of Reproductive Medicine had an impact factor of 3.483 and was the fourth leading journal in the category of Reproductive Biology.

8.657

Human Reproduction Human Reproduction Reproduction

IMPACT FACTORS RANKING ESHRE JOURNALS (CATEGORY: REPRODUCTIVE BIOLOGY)



Human Reproduction Molecular Human Reproduction

NEW COVERS

New outside covers appeared on the three ESHRE journals from January 2014.

PROMOTING IMPACT FACTORS

The promotion of the new impact factors had a dedicated campaign on social media.

FIRST THINGS FIRST.

Human Reproduction Update and Human Reproduction top in Obstetrics and Gynaecology and Reproductive Biology.



03 PUBLICATIONS

I HIGHLIGHTS

The Editors-in-Chief of the three titles now choose one study or theme which they wish to highlight from each publication. In 2014 these "Editor's highlights" became freely downloadable.



EDITOR'S HIGHLIGHTS

Editor's highlights are also published on ESHRE social media.

I ESHRE PAGES IN 2014

ESHRE's flagship journal *Human Reproduction* regularly features papers approved by the ESHRE Executive Committee for publication in the "ESHRE pages", which are not externally peer-reviewed.



ESHRE GUIDELINE

Management of women with endometriosis (*Human Reproduction* – March 2014)



CURRENT ISSUES IN MEDICALLY ASSISTED REPRODUCTION AND GENETICS IN EUROPE

Research, clinical practice, ethics, legal issues and policy (*Human Reproduction* – August 2014)



BEYOND THE DICHOTOMY

A tool for distinguishing between experimental, innovative and established treatment (*Human Reproduction* – March 2014)



ESHRE TASK FORCE ON ETHICS AND LAW 22

Preimplantation Genetic Diagnosis (*Human Reproduction* – August 2014)



ESHRE PGD CONSORTIUM DATA COLLECTION XII

Cycles from January to December 2009 with pregnancy follow-up to October 2010 (Human Reproduction – May 2014)



ESHRE TASK FORCE ON ETHICS AND LAW 22

Medically assisted reproduction in singles, lesbian and gay couples, and transsexual people (*Human Reproduction* – September 2014)



ESHRE TASK FORCE ON ETHICS AND LAW 21

Genetic screening of gamete donors: ethical issues (*Human Reproduction* – July 2014)



ASSISTED REPRODUCTIVE TECHNOLOGY IN EUROPE, 2010

Results generated from European registers by ESHRE (*Human Reproduction* – October 2014)

O4 GUIDELINES

GUIDELINES PUBLISHED BY ESHRE HAVE FOLLOWED A RIGOROUS METHODOLOGY ESTABLISHED BY THE ESHRE MANUAL FOR GUIDELINE DEVELOPMENT

All guidelines published by ESHRE have followed a rigorous methodology established by the ESHRE manual for guideline development (published in 2009 and updated in 2014).

Guideline development is now a well-established activity within ESHRE. 2014 has been a flourishing year, with many new guidelines initiated or on the verge of being published.

I MANAGEMENT OF WOMEN WITH ENDOMETRIOSIS

Following the publication of the first guideline Management of women with endometriosis in 2013, ESHRE developed a wide series of tools to ensure an optimum dissemination of the guideline and a facilitated adoption in the clinical practice in 2014.


The summary of the guideline was published in *Human Reproduction* on 20 January 2014 in advance access.

A decision-aid application for mobile device and computers, entirely based on the recommendations and conclusions of the guideline was also developed and released in April 2014.

A patient version of the guideline was also developed and published.

In 2014, the webpage of the guideline Management of women with endometriosis on the ESHRE website ranked among the top 10 most visited pages, with 32 401 page views.

In addition, eight abstracts linked to the publication of the Guideline on the Management of women with endometriosis were submitted and accepted to be presented in international and national gynaecology medical congresses.



DOWNLOAD THE ENDOMETRIOSIS APP



04 GUIDELINES



ROUTINE PSYCHOSOCIAL CARE IN INFERTILITY AND MEDICALLY ASSISTED REPRODUCTION – A GUIDE FOR FERTILITY STAFF

The draft guideline, developed by the SIG Psychology and Counselling, was presented at the Annual Meeting in Munich and was open for review from 4 August to 30 September 2014. The publication is planned for 2015.



MANAGEMENT OF WOMEN WITH PREMATURE OVARIAN INSUFFICIENCY

The draft guideline developed by the SIG Reproductive Endocrinology, was presented during the Annual Meeting in Munich. The review process is planned for 2015.



GUIDELINE ON THE MANAGEMENT OF RECURRENT MISCARRIAGE

An initiative of the SIG Early Pregnancy, the full guideline development group was composed in April 2014 and literature searches started in September 2014. The first draft of the guideline should be available at the end of 2015.



GOOD PRACTICE IN IVF LABORATORIES

A proposal of the SIG Embryology to update its Revised guidelines for good practice in IVF laboratories was approved by the ESHRE Executive Committee in February 2014. The first draft should be available for review in 2015.



Information about the ESHRE guideline development programme and the guidelines published can be found on the ESHRE website: www.eshre.eu/guidelines

O5 RESEARCH & DATA COLLECTION

SUPPORTING EXCELLENCE IN REPRODUCTIVE SCIENCE AND MEDICINE



MARKUS KUPKA

Chairman of the EIM Steering Committee 2013-2015



I EIM CONSORTIUM

The ESHRE IVF Monitoring (EIM) Consortium has been collecting data each year since 1997 from around 30 European countries.

Results from the 2010 data collection were published in *Human Reproduction* in October. The report can be downloaded from the ESHRE website: www.eshre.eu/eim

A new IT system was selected in 2014 to improve the efficiency of the EIM's data collection and speed up the process. The new system will be used for the first time in 2015 to collect the data from 2013.

The latest EIM data presented at the 2014 Annual Meeting in Munich, reported data on more than 1 million ART babies born in Europe since records began.

The 2011 data were presented at the Annual Meeting in Munich. These were drawn from 1034 clinics, with results showing some important current trends in IVF:

- ICSI is still the preferred treatment option with 300,000 cycles reported;
- The number of frozen cycles is slowly reaching the levels of fresh cycles in IVF (120,032 cycles for FER vs 137.621 fresh cycles) and pregnancy rates from frozen cycles have risen from 14.1% in 1997 to 21.4% in 2011:
- The majority of transfers are two-embryo transfer, while SET continues to rise representing almost 30% of the cycles;
- Multiple delivery rates decline and while pregnancy rates increase. Average pregnancy rate is now at 32.1% (from 26% in the first data collection).

The Consortium is now monitoring about 600.000 cycles per year.

IMPORTANT TRENDS IN IVF



ICS

= most preferred treatment: 300 000 cycles reported



2FI

almost 30% of the cycles



FROZEN CYCLES 199 pregnancy rate 20

ES	1997	14,1%
	2011	21,4%



PREGNANCY RATE

7			
ı	1997	26%	
	2011		32,19

05 RESEARCH & DATA COLLECTION

I PGD CONSORTIUM

Since 1997 the ESHRE PGD Consortium has been collecting prospective and retrospective data from PGD cycles, producing consensus guidelines for PGD laboratories and promoting best practice. Data collection XVI, due in 2014, was postponed in order to collect those data with the new software commissioned by the Consortium.

The report on data collection XII (cycles of 2009) was published in *Human Reproduction* in May.

The report can be downloaded from the ESHRE website: www.eshre.eu/pgd

WORKING GROUPS

A working group on HLA tissue typing, chaired by Jan Traeger Synodinos was set up in 2014 and began a multicenter study to evaluate the overall clinical utility of HLA-PGD.

The working group created in 2013 to monitor new technologies in PGD has collected results from the first survey on PGD/PGS practice and perspectives. Forty-six PGD centres from 24 countries participated and reported on current practice and technologies in 1938 PGD cycles and 2725 PGS cycles. The survey will be extended and the publication is expected in 2015.

I RESEARCH GRANT

ESHRE introduced a research grant programme in 2014, with funding of up to 150 000€ spread over a maximum of three years.

Selection of submitted proposals took place over two rounds and was based on three main criteria: scientific excellence, originality and feasibility; 259 project proposals were submitted by the deadline of 15 May 2014 for the first round of selection. Based on an evaluation of the projects by the SIG coordinators, ExCo members, and experts, ten projects were selected for the second selection round and were further reviewed and assessed by five independent experts.

This first ESHRE research grant was awarded to Professor Norah Spears from the University of Edinburgh for her project on fertility preservation: "Can tyrosine kinase inhibitors protect the ovary against chemotherapy-induced damage?"

This project also involved colleagues Richard Anderson and Federica Lopes from Edinburgh University and Francesca Gioia Klinger and Massimo De Felici at the University of Rome Tor Vergata.

The research grant will be awarded every second year. The next call for proposals will be in 2016.





More information about the ESHRE grant can be found on www.eshre.eu/grant



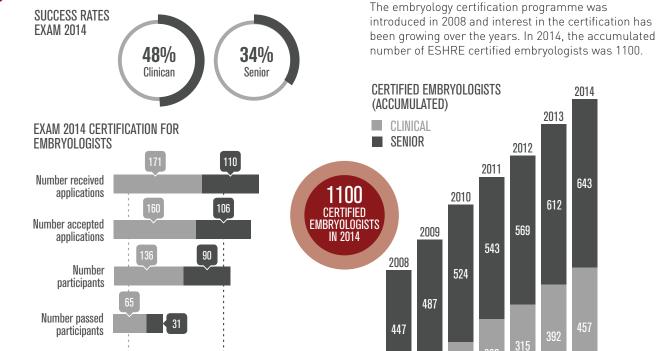
ACCREDITATION & CERTIFICATION

VALIDATING SKILLS, EXPERIENCE AND EXPERTISE

I ESHRE CERTIFICATION FOR **EMBRYOLOGISTS**

The ESHRE certification in embryology is a two-level certification programme which aims to encourage the formal recognition of embryologists working in IVF and develop their competence.

The embryology certification is a competitive and highlevel programme. Success rates at the exam in 2014 were 48% for clinical embryologists and 34% for senior embryologists.



SENIOR

CLINICAL



2014

643

2013

612

O6 ACCREDITATION & CERTIFICATION

I ESHRE CERTIFICATION FOR REPRODUCTIVE ENDOSCOPIC SURGEONS (ECRES)

The ECRES programme was designed for reproductive surgeons who wish to validate their hysteroscopic and laparoscopic skills. It assesses both practical and theoretical skills.

The programme, introduced in 2013, is on two levels: Bachelor (level 1) and Reproductive Endoscopic Surgeon (Level 2)

In 2014, five candidates applied and four passed at level 1. Eight candidates from 11 applicants were successful and passed the level 2 exam.



I ESHRE CERTIFICATION FOR NURSES AND MIDWIVES

The ESHRE certification programme for nurses and midwives was launched in 2014.

The certification will allow nurses and midwives with special interest in reproductive health to validate their skills and experience and to establish their status.

In January 2014 the logbook necessary to apply for the first certification exam (scheduled in 2015) was published; 77 applications were received, and 68 accepted.

I CENTRE ACCREDITATION OF SUBSPECIALIST TRAINING PROGRAMME IN REPRODUCTIVE MEDICINE

The ESHRE accreditation of specialist centres is in collaboration with the European Board and College of Obstetrics and Gynaecology (EBCOG). Accreditation provides a quality label for specialist centres and attests good in-house facilities and expertise to provide adequate training to those wishing to specialise in the treatment of fertility.

In 2014 two new centres were accredited in the scheme, which brought the accumulated number of centres with valid accreditation to 11.

MORE INFORMATION?

www.eshre.eu/ecrescertification



07 FINANCIAL REPORT

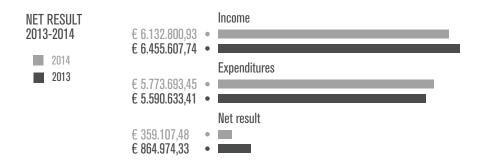
Financial results for 2014 showed a positive balance of 359,107.48 euro. As expected, the net result was less favourable than in 2013, but still higher than budget projections. Compared to 2013, income decreased by 322,806.8 euro, while expenses increased by 183,060 euro.

The income decrease is explained by a reduced revenue from live educational events (i.e. Annual Meeting and Campus meetings/workshops). Incurred advance payments for congress facility rental fees and other deposits mostly explain the main difference between 2013 and 2014 expenditures.

The Society's financial situation is currently more than sound with a total of 12,452,737.08 euro in capital and reserves (noted 31 December 2014).

The profit and loss accounts for the year ending 31 December 2014 and proposed budget for 2015 are as in the tables below and are submitted to the Annual Assembly of Members for approval.

THE SOCIETY'S FINANCIAL SITUATION IS CURRENTLY 'MORE THAN SOUND'



INCOME AS OF 31/12/2014: €6.132.800,93



INCOME BUDGET 2015: €5.901.717.00

07 FINANCIAL REPORT

EXPENSES AS OF 31/12/2014: €5.773.693,45



EXPENSE BUDGET 2015: €5.295.818,00



OO PEOPLE

I COMMITTEES

Executive Committee (2013-2015)

Chairman

Juha Tapanainen (Finland)

Chairman Elect

Kersti Lundin (Sweden)

Members

Carlos Calhaz-Jorge (Portugal)
Jacques De Mouzon (France)
Petra De Sutter (Belgium)
Roy Farquharson (United Kingdom)
Anis Feki (Switzerland)
Georg Griesinger (Germany)
Grigoris Grimbizis (Greece)
Cornelis Lambalk (The Netherlands)
Cristina Magli (Italy)
Tatjana Motrenko Simic (Montenegro)
Andres Salumets (Estonia)

Immediate Past Chairman

Anna Veiga (Spain)

Co-ordinator SIGs

Timur Gürgan (Turkey)

Paramedical Board (2012-2014)

Chairman

Helle Bendtsen (Denmark)

Members

Eline Dancet (Belgium)
Yves Guns (Belgium)
Inge Rose Jorgensen (Denmark)
Helen Kendrew (United Kingdom)
Uschi Van den Broeck (Belgium)
Leonie Van Den Hoven (The Netherlands)
Cecilia Westin (Sweden)

Past-Chairman

Jolieneke Schoonenberg-Pomper (The Netherlands)

THE HEART OF ESHRE'S SUCCESS

Paramedical Board (2014-2016)

Chairman

Helen Kendrew (United Kingdom)

Members

Valérie Blanchet De Mouzon (France)
Eline Dancet (Belgium)
Annick Geril (Belgium)
Yves Guns (Belgium)
Jolieneke Schoonenberg-Pomper
(The Netherlands)
Uschi Van den Broeck (Belgium)
Leonie Van Den Hoven
(The Netherlands)
Cecilia Westin (Sweden)

Past-Chairman

Helle Bendtsen (Denmark)

Central office

Christine Bauquis
Veerle De Rijbel
Veerle Goossens
Karen Maris
Catherine Plas
Erika Mar Rodriguez Raes
Heidi Roijemans
Bruno Van den Eede
Titia Van Roy
Ine Van Wassenhove
Nathalie Vermeulen

Committee of National Representatives

Austria

Thomas Ebner (Basic Scientist) Ludwig Wildt (Clinician)

Belgium

Greta Verheyen (Basic Scientist) Frank Vandekerckhove (Clinician)

Bulgaria

Stefka Nikolova (Basic Scientist) Petya Andreeva (Clinician)

Croatia

Patrik Stanic (Basic Scientist) Renato Bauman (Clinician)

Cyprus

Mahmut Cerkez Ergoren (Basic Scientist) Sozos J. Fasouliotis (Clinician)

Denmark

Ursula Bentin-Ley (Clinician)

Estonia

Kristiina Rull (Clinician)

Finland

Laure Morin-Papunen (Clinician) Sirpa Makinen (Basic Scientist)

>>

08 PEOPLE

>>

France

Catherine Rongieres (Clinician) Pierre Boyer (Basic Scientist)

Georgia

Lia Chkonia (Basic Scientist)

Germany

Thomas Strowitzki (Clinician) Verena Nordhoff (Basic Scientist)

Greece

Georgios Pados (Clinician) Michael Pelekanos (Basic Scientist)

Hungary

Péter Kovács (Clinician)
Peter Fancsovits (Basic Scientist)

Ireland

Aonghus Nolan (Basic Scientist) Edgar Mocanu (Clinician)

Israel

Eitan Lunenfeld (Clinician)

Lithuania

Giedre Belo Lopes (Basic Scientist)

Italy

Lucia De Santis (Basic Scientist)

Macedonia

Valentina Sotiroska (Basic Scientist) Zoranco Petanovski (Clinician)

Norway

Nan Brigitte Oldereid (Clinician) Anette Bergh (Basic Scientist)

Poland

Robert Spaczynski (Clinician) Anna Janicka (Basic Scientist)

Romania

Bogdan Doroftei (Clinician) Monica Marina Dascalescu (Basic Scientist)

Serbia

Nebojsa Radunovic (Clinician) Lela Surlan (Basic Scientist)

Slovakia

Ana Ivanova (Basic Scientist)

Slovenia

Irma Virant-Klun (Basic Scientist) Veljko Vlaisavljevic (Clinician)

Spain

Ernesto Bosch (Clinician) María José Gómez Cuesta (Basic Scientist)

Sweden

Lars Björndahl (Basic Scientist)
Pietro Gambadauro (Clinician)

Switzerland

Nicole Fournet Irion (Clinician)
Felix Roth (Basic Scientist)

The Netherlands

Velja Mijatovic (Clinician) Susana M. Chuva de Sousa Lopes (Basic Scientist)

Turkey

Basak Balaban (Basic Scientist) Gurkan Uncu (Clinician)

Ukraine

Lyubov Myhailyshyn (Clinician)

United Kingdom

Sheena E.M. Lewis (Basic Scientist)

I SPECIAL INTEREST GROUPS

Andrology (2013-2015)

Stefan Schlatt (DE) I Co-ordinator Willem Ombelet (BE) I Deputy Jackson Kirkman-Brown (GB) I Deputy Victoria Sanchez (VE) I Junior Deputy Sheena Lewis (GB) I Past Co-ordinator

Early pregnancy (2012-2014)

Mariëtte Goddijn (NL) I Co-ordinator Siobhan Quenby (GB) I Deputy Co-ordinator Emma Kirk (GB) I Deputy Robbert van Oppenraaij (NL) I Junior Deputy Ole B. Christiansen (DK) I Past Co-ordinator

Early pregnancy (2014-2016)

Siobhan Quenby (GB) I Co-ordinator Emma Kirk (GB) I Deputy Astrid Marie Kolte (DK) I Junior Deputy Mariëtte Goddijn (NL) I Past Co-ordinator

Embryology (2013-2015)

Maria José de los Santos (ES) I Co-ordinator Sophie Debrock (BE) I Deputy Giovanni Coticchio (IT) I Deputy Susanna Apter (SE) I Junior Deputy Kersti Lundin (SE) I Past Co-ordinator Carlos Plancha (PT) I Basic science

Endocrinology (2013-2015)

Efstratios Kolibianakis (GR) I Co-ordinator Frank J. Broekmans (NL) I Deputy Daniela Romualdi (IT) I Deputy Terhi Piltonen (FI) I Junior Deputy Georg Griesinger (DE) I Past Co-ordinator

08 PEOPLE

Endometriosis and Endometrium (2012-2015)

Gerard Dunselman (NL) I Co-ordinator Michelle Nisolle (BE) I Deputy Andrew Horne (GB) I Deputy Carla Tomassetti (BE) I Junior Deputy Hilary Critchley (GB) I Past Co-ordinator

Ethics and Law (2013-2015)

Veerle Provoost (BE) I Co-ordinator Guido Pennings (BE) I Deputy Wybo Dondorp (NL) I Past Co-ordinator

Psychology and Counseling (2013-2015)

Uschi Van den Broeck (BE) I Co-ordinator Sofia Gameiro (GB) I Deputy Cora de Klerk (NL) I Deputy Mariana Martins (PT) I Junior Deputy Christianne Verhaak (NL) I Past Co-ordinator

Quality and Safety in ART (2013-2015)

Willianne Nelen (NL) I Co-ordinator Arianna D'Angelo (GB) I Deputy Kelly Tilleman (BE) I Deputy Daniele Nogueira (FR) I Junior Deputy Petra De Sutter (BE) I Past Co-ordinator

Reproductive Genetics (2013-2015)

Ursula Eichenlaub (GE) I Co-ordinator Claudia Spits (BE) I Deputy Tania Milachich (BG) I Deputy Georgia Kakourou (GR) I Junior Deputy Joyce Harper (GB I Past Co-ordinator

Reproductive Surgery (2013-2015)

Tin-Chiu Li (GB) I Co-ordinator Grigoris Grimbizis (GR) I Deputy Antoine Watrelot (FR) I Deputy Sotirios Saravelos (GB) I Junior Deputy Vasilios Tanos (GR) I Past Co-ordinator

Socio-cultural aspects of (in)fertility (2013-2015)

Françoise Shenfield (GB) I Co-ordinator Paul Devroey (BE) I Deputy Anna Pia Ferraretti (IT) I Deputy Virginie Rozée (FR) I Junior Deputy

Stem Cells (2013-2015)

Rita Vassena (ES) I Co-ordinator Cristina Eguizabal (ES) I Deputy Björn Heindryckx (BE) I Deputy Filippo Zambelli (IT) I Junior Deputy Karen Sermon (BE) I Past Co-ordinator

I TASK FORCES

Basic Scientists in Reproductive Medicine

Johan Smitz (BE) I Chairman Ursula Eichenlaub-Ritter (DE) Carlos Plancha (PT)

Developing Countries and Infertility

Willem Ombelet (BE) I Chairman Geeta Nargund (GB) Rudi Campo (BE) Carin Huyser (ZA) Hassan Sallam (EG) Frank Van Balen (NL) Jonathan Van Blerkom (US)

Fertility and Viral Diseases

Enrico Semprini (IT) I Chairman Aviva Devaux (FR) Simona Fiore (IT) Carole Gilling-Smith (GB) Jean-François Guérin (FR) Lital Hollander (IT) Heribert Kentenich (DE) Parmanto Setjohusodo (ID) Fulco van der Veen (NL) Pietro Vernazza (CH)

Fertility Preservation in Severe Diseases

Helen M. Picton (GB) I Chairman Michael von Wolff (CH) I Past Chairman Jacques Donnez (BE) Ursula Eichenlaub-Ritter (DE) Outi Hovatta (SE) Kirsi Jahnukainen (FI) Dror Meirow (IL) Markus Montag (DE) Guido Pennings (BE) Stefan Schlatt (DE) Mathew Tomlinson (GB) Herman Tournaye (BE) Etienne Van den Abbeel (BE) Ans van Pelt (NL) W. Hamish Wallace (GB) Claus Yding Andersen (DK)

Management of Fertility Units

Luca Gianaroli (IT) I Chairman Lieve Decaluwe (BE) Paul Devroey (BE) Bart Fauser (NL) Timur Gürgan (TR) Tonko Mardesic (CZ) Amparo Ruiz (ES) Veljko Vlaisavljevic (SI)

08 PEOPLE

Tissues and Cells Directive

Edgar Mocanu (IE) I Chairman Anna Veiga (ES) Basil Tarlatzis (GR) Arne Sunde (NO) Cristina Magli (IT) Jean-Francois Guérin (FR) Mauro Costa (IT)

I CONSORTIA

European IVF Monitoring (2013-2015)

Markus Kupka (DE) I Chair
Thomas D'Hooghe (BE) I Chair elect
Jose Antonio Castilla Alcala (ES)
Karin Erb (DK)
Carlos Calhaz-Jorge (PT)
Christian de Geyter (CH)
Jacques de Mouzon (FR)
I Representative from the Executive
Committee

Anna Pia Ferraretti (IT) I Past Chair

PGD Consortium (2012-2014)

Joanne Traeger-Synodinos (GR) I Chair Edith Coonen (NL) I Chair elect Martine De Rycke (BE) Céline Moutou (FR) Sioban SenGupta (GB) Joep Geraedts (NL) I External advisor Cristina Magli (IT) I Representative from the Executive Committee Joyce Harper (GB) I Past Chair

PGD Consortium (2014-2016)

Edith Coonen (NL) I Chair
Sioban SenGupta (GB) I Chair elect
Martine De Rycke (BE)
Céline Moutou (FR)
Georgia Kokkali (GR)
Veerle Goossens (BE) I ESHRE Science
Manager
Joanne Traeger-Synodinos (GR) I Past
Chair

I HONORARY MEMBERS 2014

John Gurdon Klaus Diedrich



www.eshre.eu



ALL RIGHTS RESERVED. JUNE 2015.

EDITORIAL COMMITTEE | Susanna Apter, Simon Brown, Hans Evers, Roy Farquharson, Anis Feki, Joep Geraedts, Kersti Lundin, Juha Tapanainen, Bruno Van den Eede, Anna Veiga, Christine Bauquis (Editor)

Thanks to Veerle Goossens, Catherine Plas, Titia Van Roy and Nathalie Vermeulen for their contribution.

This Annual Report is published by the European Society of Human Reproduction and Embryology, Meerstraat 60, Grimbergen, Belgium. www.eshre.eu

shre

SCIENCE MOVING
PEOPLE
MOVING SCIENCE

esnie SCIENCE WHITE

PEOPLE MOVING SCIENCE