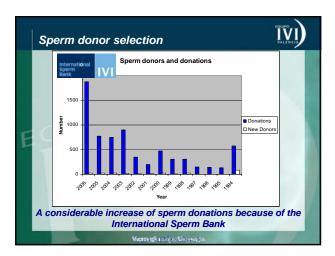





พิมพาสารปรู้เจริงเป็นประว


3



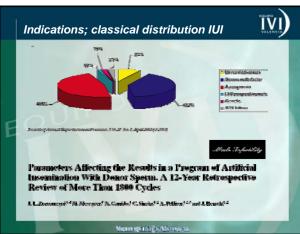





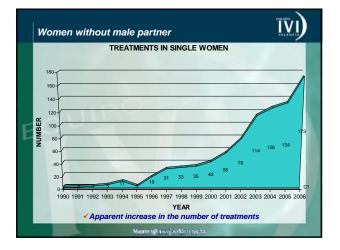




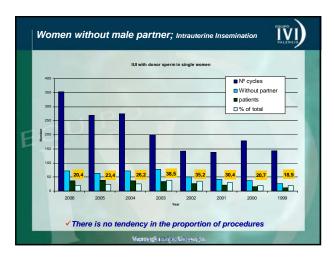




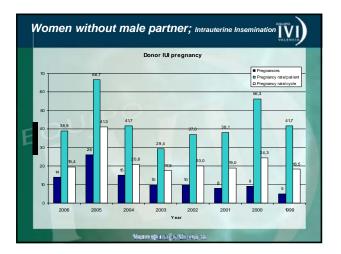




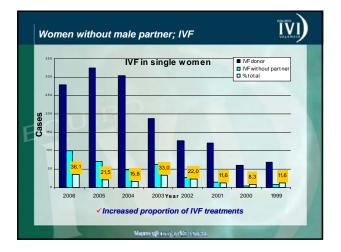




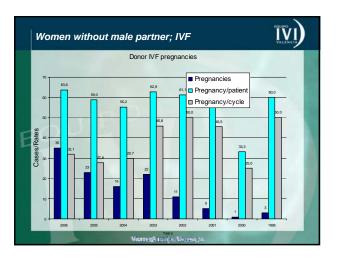




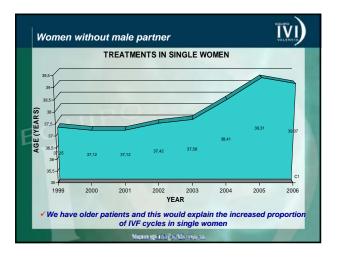












Ejaculatory dysfunction

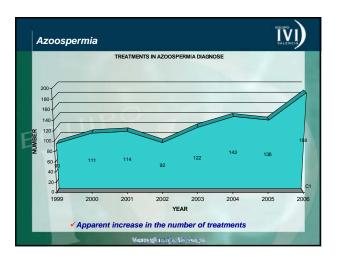
Retrograde Ejaculation

- This problem is easily solvable, just by alkalinizing the urine and obtaining motile spermatozoa to be frozen or employed in assisted reproduction techniques.
- Briefly, 2-3 doses of bicarbonate the night before and the same morning when the sperm are going to be obtained, masturbate and ejaculate, recover the next urine

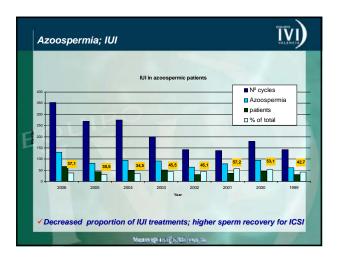
Impotence and/or anejaculation

Actually, it can be treated either by the administration of specific pharmacological treatments, such as Viagra. If no sperm is recovered opened testicular biopsy or epydidimal aspiration could be performed to obtain sperm.

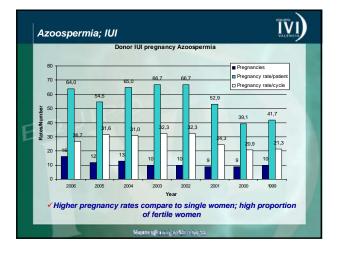
พิมพมพิวณรู้เองวิปไหรวจ



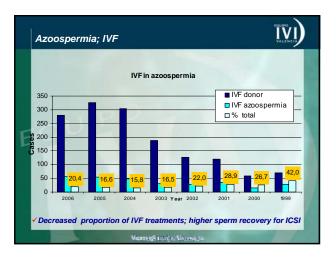




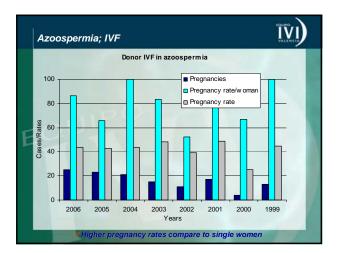




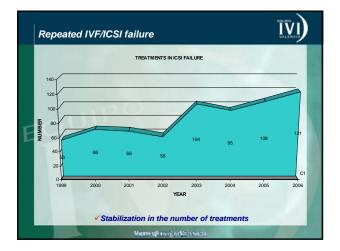




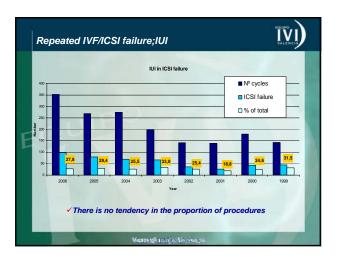




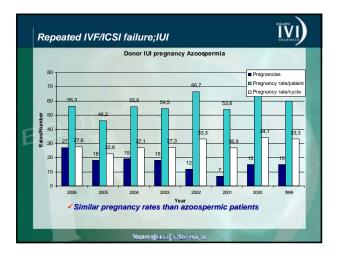




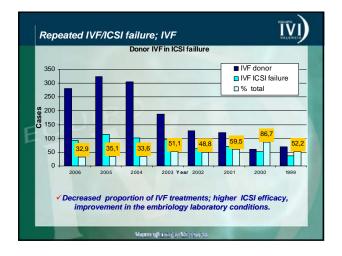




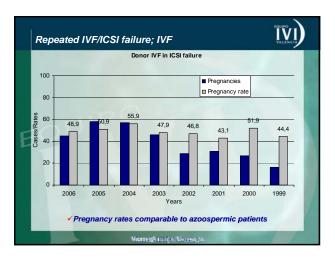
















✓ The degree of DNA fragmentation was inversely correlated with fertilization rate, embryo ability to achieve blastocyst stage, and embryo morphological quality.

✓There were no correlation between sperm DNA fragmentation and pregnancy outcome in IVF

✓We have pregnancies with more than 80% of DNA fragmentation

Fertility and Sterlity* Vol. 85. No. 2. February 2008 Value of the sperm deoxyribonucleic acid fragmentation level, as measured by the sperm chromatin dispersion test, in the outcome of in vitro fertilization and intracytoplasmic sperm injection

Lourdes Muriel, Ph.D.,* Nicolás Garrido, Ph.D.,* José Luis Fernández, M.D.,* José Remohi, M.D.,* Antonio Pellicer, M.D.,* < Maria José de los Santos, Ph.D.,* and Marcos Meseguer, Ph.D.*

Repeated IVF/ICSI failure; indication for donor sperm change; DNA OXIDATION

IVI VALENCEA

✓The determination of sperm DNA oxidation influencing embryo morphology has indicated the relevance of sperm contribution to embryo development.

✓We observed a minor decrease of DNA oxidation in patients who did not achieve pregnancy, this could be due to embryo selection before transfer

⁴No association with pregnancy could be explained by the ability of the oocyte to fight against DNA oxidative damage or by the poor contribution of the sperm DNA to this issue.

CLINICAL ARTICLE

The significance of sperm DNA oxidation in embryo development and reproductive outcome in an oocyte donation program: a new model to study a male infertility prognostic factor

Marcos Meseguer, Ph.D.^{ab} J. A. Martínez-Conejero, Ph.D.^{ab} J. Enrique O'Connor, Ph.D.^c Antonio Pellicey, M.D.^{ab} José Remohi, M.D.^{ab} and Nicolás Garrida, Ph.D.^{ab} ¹Isottato Valenciano de Infertilidad Valencia, Universidad de Valencia, ¹Fundacián IVI, and ¹Unidad de Calineta, O Instrumento fer Prince Pelice. Nanto.

	Repeated IVF/ICSI failure; indication for donor sperm change; Antioxidant defence
E	 The determination of a sperm mRNA (GPX), influencing early embryo morphology, has been pointed the relevance of paternal mRNA contribution to the embryo development. The observation of poorer blastocyst quality related with sperm GPx1 activity subscribes the importance of this enzyme defining sperm quality, considered in consequence like a biochemical marker. Finally, no effect in reproductive outcome is observed
	Effect of sperm glutathione peroxidases 1 and 4 on embryo asymmetry and blastocyst quality in oocyte donation cycles Moreo Morgen, Ph.D. ^{as} Morie J. de to Samo, Ph.D. ^{as} Carlos Sania, M.D. ^{as}

Marcos Meregeer, Ph.D.,⁴⁴⁰ Morie J., & Ien Sanze, Ph.D.,⁴³⁰ Carles Simin, M.D.,⁴³⁰ Antonio Pollicer, Ph.D.,⁴⁵⁴ Iosi Remelie, Ph.D.,⁴³ and Nicolái Garrido, Ph.D.,⁴³ "Internet Visionis de Intributo Visionis, Visionis de Visiones, ⁴Finalacia (Vi. out 'Department of Oness and Operating, Hospital In: From Visionis, Spain

Repeated IVF/ICSI failure; indication for donor sperm change; sperm morphology Image: sperm morphology We found a significant association between fertilization rate and the sperm morphology (74.7 % (normal) vs. 66.4% (abnormal)). Pronuclear score and symmetry was not associated with sperm morphology. There was not a significant correlation between percentage and type of embryo fragmentation on day 2 and 3 and sperm morphology. Embryo cleavage was also not associated with sperm morphology.

Asymmetry on day 2 and 3 was not correlated with the injected normal or abnormal sperm.

✓ A reduced percentage of embryos that reached the **blastocyst stage** in those becoming from abnormal forms (58,3 % vs. 51.6%).

 Implantation rate was clearly decreased in those embryos becoming from an abnormal microinjected sperm (26.6% vs. 22.3%).

Albert C, De los Santos MJ, Meseguer M. IFFS Durban, 200

Sexually transmitted infections; HIV

- Sperm wash with nested PCR is the appropriate method to use in the assisted reproduction techniques that are offered to serodiscordant couples.
- The detection limits exhibited by one-round PCR do not offer a sufficient guarantee that transmission of all viral particles.

ERADINE STREERING.

Comparison of polymerase chain reactiondependent methods for determining the presence of human humanodelistency virus and hepatitis C virus in washed sperm

Elements Mitnesparen J. D. 1927¹⁰, Handles Gaussien, 172,024,7⁴ Constant Gaussien, 2020,¹⁷³ Janet Discontific Gallas, ¹⁷⁵ Mathematica Research, IELA, ¹⁹⁶⁷ Sensi Antonio I efficient: ADDe¹⁷⁵ V. Analato Bein, 2007, Sensi Antonio Beines, ¹⁷³ Mathematica, ¹⁷⁴ Sensi Antonio I efficient: ADDe¹⁷⁵ V. Analato Bein, 2007, Sensi Antonio Beines, ¹⁷³ Mathematica, ¹⁷⁴ Mathematica, ¹⁷⁴ Mathematica, ¹⁷⁴ Mathematica, ¹⁷⁴ Mathematica, ¹⁷⁴ Mathematica, ¹⁷⁵ Mathematica, ¹⁷⁵ Mathematica, ¹⁷⁴ Mathematica, ¹⁷⁵ Mathematica, ¹⁷⁵ Mathematica, ¹⁷⁵ Mathematica, ¹⁷⁶ Mathematica

Warning เอเรื่องไม่เกิดอาจ

Sexually transmitted infections; HIV Image: Sexually transmitted infective procedure that avoids HIV and HCV transmission with reasonable pregnancy rates, and is cost-effective. Image: Sexually transmission with reasonable pregnancy rates, and is cost-effective. Image: Sexually transmission with reasonable pregnancy rates, and is cost-effective. Image: Sexually transmission with reasonable pregnancy rates, and is cost-effective. Image: Sexually transmission with reasonable pregnancy rates, and is cost-effective. Image: Sexually transmission with reasonable pregnancy rates, and is cost-effective. Image: Sexually transmission with reasonable pregnancy rates, and the pregnancy rates and the pregnancy rate (Sexually Frequence) and the pregnancy rates and the pregnancy

พิมษฐกรษังได้เล

Sexually transmitted infections; HIV

ĨVI

- Semen analysis, according to the WHO criteria, of HIV- and HCV-affected patients showed no differences from that of non-infected males.
- Low CD4 blood levels, and a long evolution of the disease do not negatively affect sperm quality.

Here and Spectra (e.g. To (DC. To Barry, PCT. (NO. 200) Advance (Damage Blackies Brancher 16, 2014


Semen characteristics in homan immonodeficiency virus (HIV): and hepatifis C (HCV)-scropositive males: predictors of the success of viral removal after sperm washing

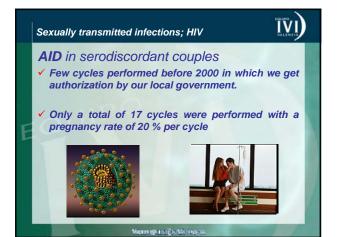
Birdős Genzila^{1,5}°, Manne Mesgne^{1,4}, José Rennfa^{1,5,5}, Cados Sinán^{1,5,6} and Antonio Felline^{1,5,4}

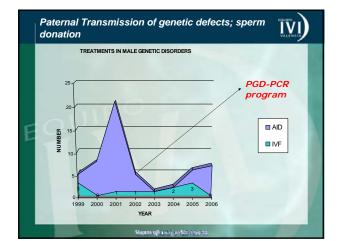
n andresen a sense se internet. Madazin (1988) Sandaria Mili, Nganancen ng Taribenir, 198 sanir na Misanzelop, Milanin (Jainriy, Kond Kanang ng Taribuna) ng Palain gang Kapagaing Magata (Jakara), Sanara, Jama

พิมพระสุขารปรึกเพียบรอง

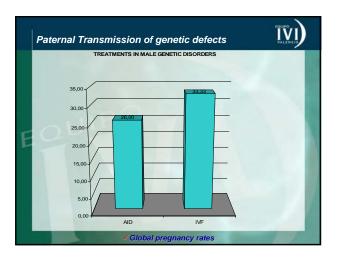
<section-header><section-header><section-header><list-item><text><text><text><text>

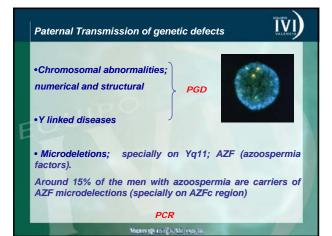












	Paternal Transmiss	sion of gene	etic defects	<u>IVI</u>)			
	Genetic diseases		had a start				
E	Monogenic Heikophilia A ALPort's StylorCome X FRAGLI SYNOROME X FRAGLI SYNOROME X FRAGLI SYNOROME CISTIC FIREOSOS NEUROPHIBROMATOSIS Type I HUNTINGTON DESEAse POLUGIISTOSIS MOTONIC DISTORPHY eccommon desease Polucifibromatosis I Ostogoneosis Imperfecta Marian Syndrome	PGD-PCR e diseases wit	hout molecular study;	Control DNA Arcsied ambyo Macaso Maca			
	Tuberous Sclerosis ✓ Oligogenic or Polyge	nic;	Sperm Donatio	n			
	Cardiomiopathy Diabetes Retinosis pigmented			24			
Manan gi na iĝas tin Linana.							



