

Human embryo implantation

• implantation of the embryo into the endometrium is required for successful pregnancy

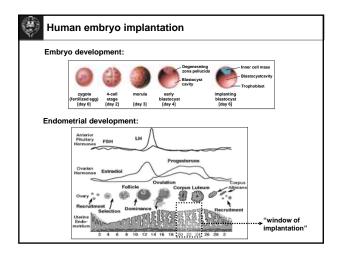
• estimated 1 in 6 couples face problems conceiving

• one of underlying causes is failure of the embryo to implant into the endometrium

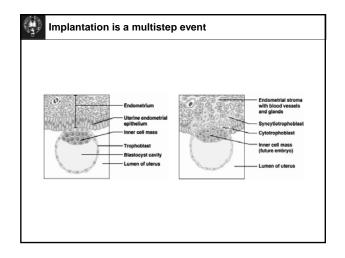
implantation failure impedes the success of assisted reproduction

Understanding the mechanisms of implantation will aid the development of novel therapies to improve assisted reproduction ⇒ UNDERSTANDING OF ENDOMETRIAL FUNCTION/DYSFUNCTION

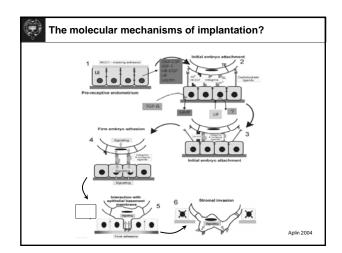
⇒ UNDERSTANDING OF EARLY EMBRYO DEVELOPMENT



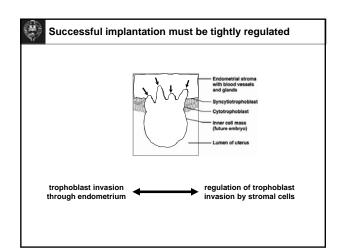




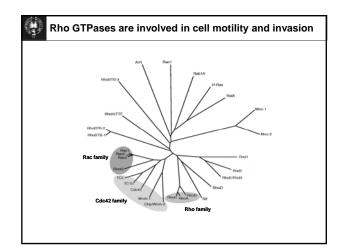




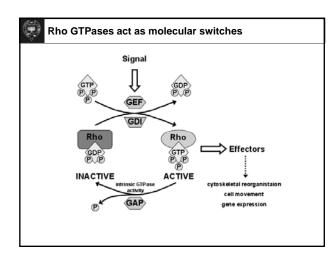




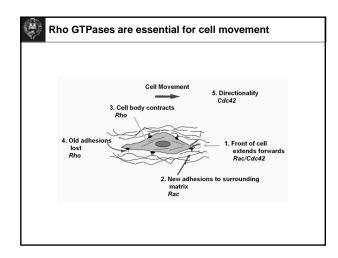




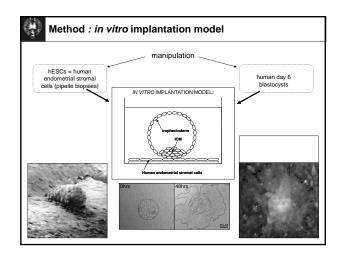





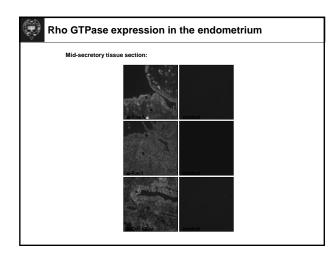




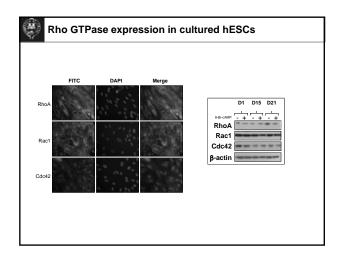




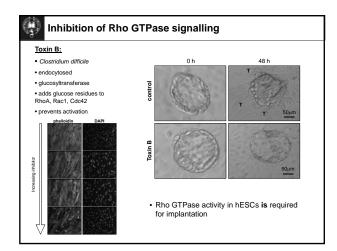




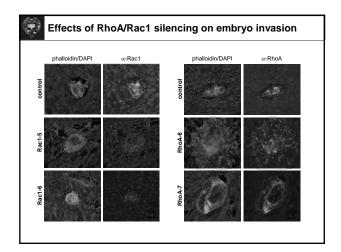




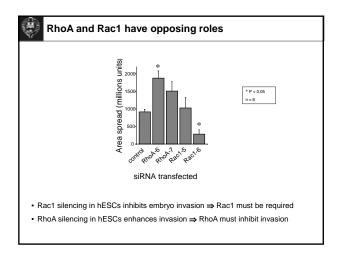




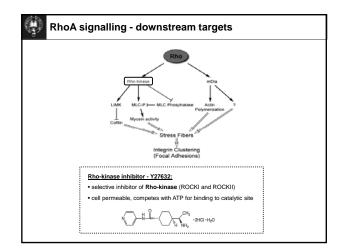




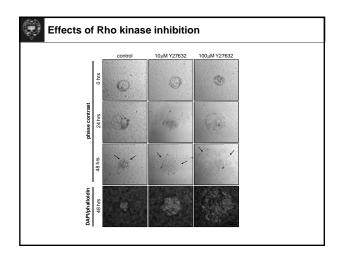




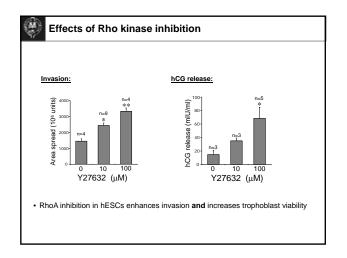




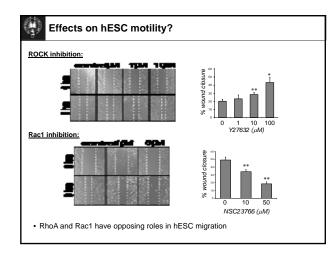




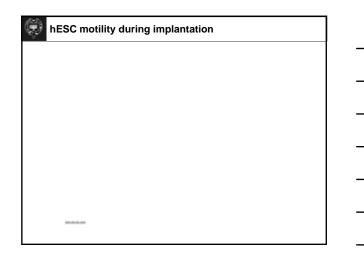






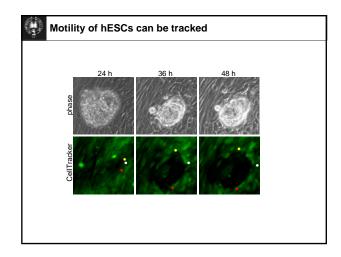




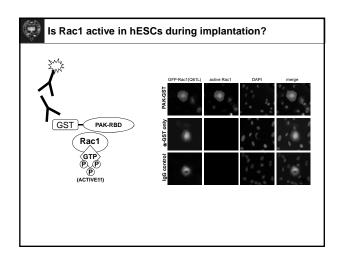



🔅 hES	hESC motility during implantation						
	-						

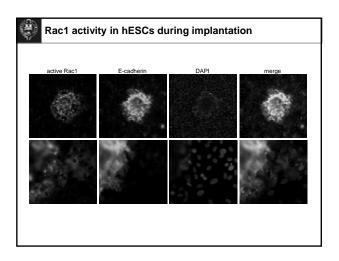
7





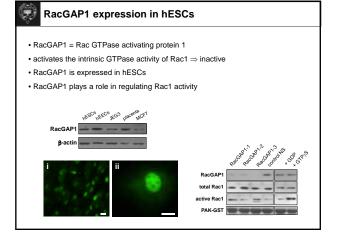


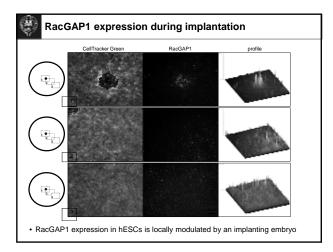






BIOLOGY OF REP9 Published online befo DOI 10.1095/biolrepe	ee print 4 Octobs				
		Response to l			from the Trophoblast:
		0	0		
P. Mavrogianis,	K. Ferrer, ¹⁰	J. Kruessel, ⁵ A.T.	Fazleabas, ⁹	s.J. Fishe	I, ⁴ N. Nayak, ⁷ O. Genbecev-Krtolica, ⁸ er, ^{4,9} and L.C. Giudice ^{2,4}
205055	1 0.01	A 21 FT 111124	bbt 018226	11-12.2	humakati al anatzi ELUU 26
	1 0.87	0.55 FLJ11136	NM_018336	11q13.2	hypothetical protein FLJ11136 de-BC0200535 1 DB_VDEE-mi-15055550 /TD-Hz/2 35
1554812_at	1 0.87	0.55			gb:BC020838.1 /DB_XREF=gi:18088579 /TID=Hs2.35
1554812_at 222077_s_at	1 1.55		NM_018336 AU153848 BC001002		
1554812_at 222077_s_at 212320_at	1 1.55	0.55 0.55 RACGAPI	AU153848		gb:BC020838.1/DB_XREF=gi:18088579/TID=Hs2.35 Rac GTPase activating protein 1
1554812_at 222077_s_at 212320_at 206086_x_at	1 1.55 1 1.07 1 1.11	0.55 0.55 RACGAP1 0.55 FKBP1A 0.55 HFE 0.55	AU153848 BC001002		gb:BC020838.1/DB_XREF=gi:18088579/TID=Hs2.35 Rac GTPase activating protein 1 OK/SW-cl.56: Beta 5-tubulin HFE: Hemochromatosis gb:T79422/DB_XREF=gi:697931/DB_XREF=yd75c0
205955_at 1554812_at 222077_s_at 212320_at 206086_x_at 239017_at 209741_x_at	1 1.55 1 1.07 1 1.11 1 1.08	0.55 0.55 RACGAP1 0.55 FKBP1A 0.55 HFE	AU153848 BC001002		gb:BC020838.1 /DB_XREF=gi:18088579 /TID=Hs2.3 Rac GTPase activating protein 1 OK/SW-cl.56: Beta 5-tabulin HFE: Hemochromatosis



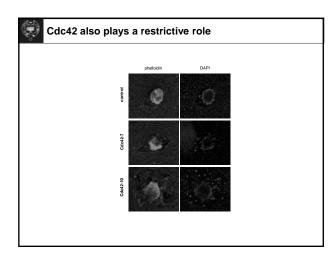




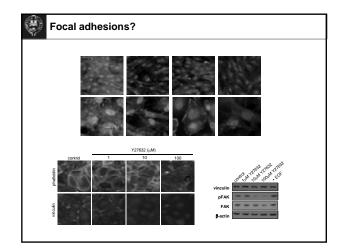
😲 Summary

- Inhibition of Rac1 or silencing of Rac1 expression inhibits embryo implantation \Rightarrow Rac1 activity in stromal cells is required for successful implantation
- Inhibition of RhoA/ROCK signalling or silencing of RhoA potentiates implantation \Rightarrow RhoA activity in stromal cells must restrict implantation
- Rac1 is required for hESC motility and is locally activated during implantation
- RacGAP1 regulates Rac1 activity and is modulated by the embryo

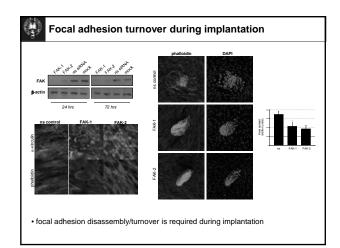
HOW ARE THESE EFFECTS MEDIATED?



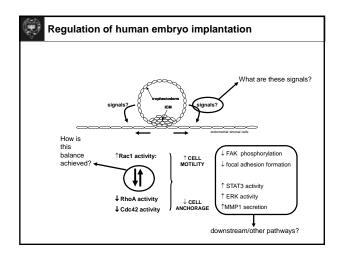














Nuffield Dept. of Obs. & Gyn.	Kings College London		
Prof. Helen Mardon	Prof. Anne Ridley		
Janet Carver	Francisco Vega		
Dorothea Brosi	Sarah Heasman		
Ginny Mounce	Aya Takesono		
Kristina Mills			
Oxford Fertility Unit	University of Oxford		
Enda McVeigh	JR Biomedical Services		
Karen Turner	Sir Richard Gardner		