






man, vrouw en kind Universitair Ziekenbuis Gent
Universitair Ziekenhuis Gent
-randomization was done at moment of occyte retrieval Cumulus oocyte complexes (COC's) were allocated to two seperate oocyte collection dishes by two operators
-oocytes were collected in Oocyte Wash (Cook, Australia) or G-Mops (Vitrolife, Sweden)
-after hyaluronidase treatment and washing, oocytes were put in individua droplets of Fertilization medium (Cook, Australia) or G-Fert (Vitrolife, Sweden)







man, vrouw en kir Universitair Ziek			UNVEISITET
Results			
Patients	5	7	
Cumulus oocy	te complexes (COCs) 1	002	
Mean number	oocytes (mean ± SD) 1	7.6 ± 8.5	
Mean female	Mean female age(years) (mean \pm SD) 30.8 \pm 3.4		
	Cook	Vitrolife	
# COCs # MII	501 434	501 430	
# 2PN # embryos	345 (79.5% 339) 323 (75.1%) 318	NS
	zen +ET 197 (58.1% day 3 157) 175 (55.0%) 135	NS
# 8-cell on day			NS
© 2008 Universitair Ziekenhu	is Gent		13



