Ovarian Bioinformatics and Research Strategies

Aaron J. W. Hsueh

Department of Ob/Gyn Stanford University USA

_
-
<u> </u>

Strategies in Ovarian Research Selection of research topics: -Literature survey (PubMed, Google, Google Scholar, ClusterMed) Google Web Images Video News Maps more a Advanced Scholar Search Se

Strategies in Ovarian Research

Selection of research topics:

- -Literature survey (PubMed, Google, Google Scholar, ClusterMed)
- -From one animal model to another (taking advantage of the human model) $\,$
- -New technical approaches (e.g. RNAi, conditional knock out mice, new reagents)
- -Advances in genome sequencing and DNA microarrays (Bioinformatic approaches; 20,000 human and mouse genes, <u>DNA Microarrays and Gene Databases</u>)
- -From expression to functions

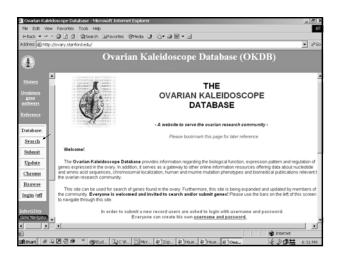


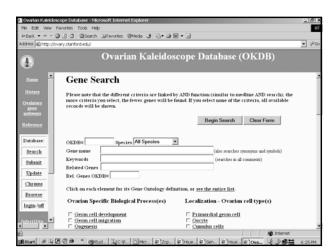
OKdb

THE OVARIAN KALEIDOSCOPE DATABASE

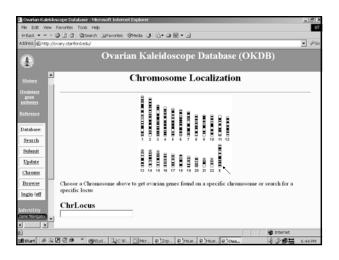
- A website to serve the ovarian research community – (http://ovary.stanford.edu)

~2800 individual gene pages 20-30 distinct users/day since 2001





Bioinformatic Approaches in Ovarian Research -From expression to functions (Bioinformatic approaches; DNA Microarrays and Gene Databases) OKdb (Ovarian Kaleidoscope Database) -Gene navigator SEARCH for -FSHR, GDF9 -oocyte ligand, cell-type specific, mutation, -hormone/oocyte, sequential, -ligand-receptor, oocyte hormones on cytoplasmic maturation, luteal cells/steroidogenesis/receptor subtypes -Infertility, subfertility, Chromosomal X, POF, Chromosome, Browse



Bioinformatic Approaches in Ovarian Research

-From expression to functions (Bioinformatic approaches; \underline{DNA} $\underline{Microarrays}$ and Gene Databases)

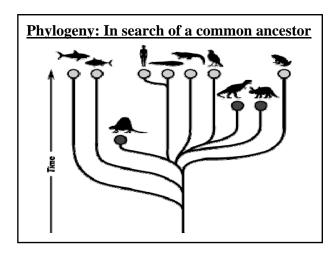
KEGG pathway, (apoptosis, TGFb pathway, etc.)

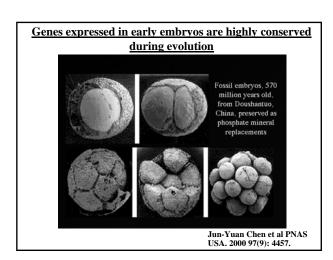
 $DNA\ array,\ early\ embryo\ arrays,\ preovulatory\ ovary\ arrays,\ BDNF$ as an example


log in, hsuehlab and labexpression

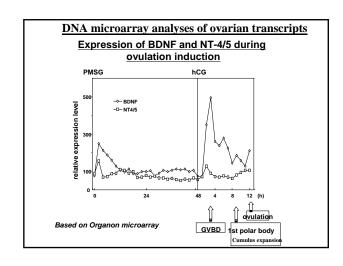


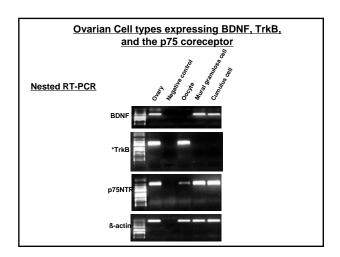
The Human Genome Project (2001)

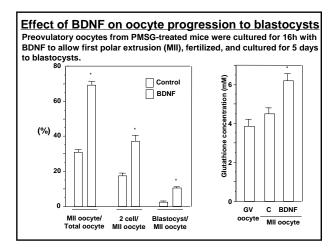


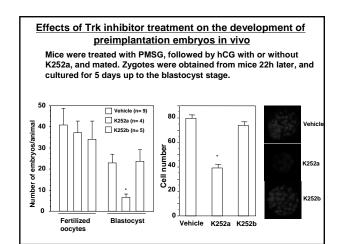


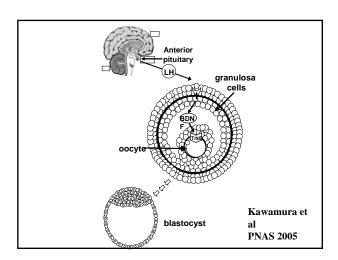












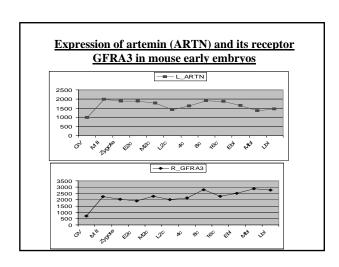
Genome-wide searches for autocrine systems during early embryonic development

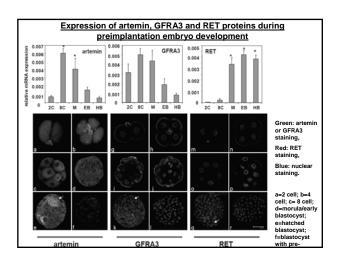
Microarray datasets (Wang QT, et al Dev Cell 2004) showed transcript levels for 12 stages from oocyte to blastocysts in mice.

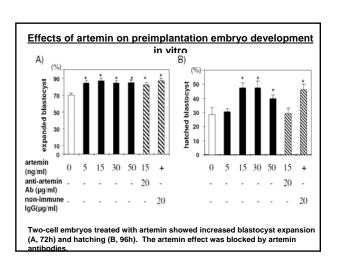
GV (germinal vesicle), MII (first polar body extrusion), Zygote,

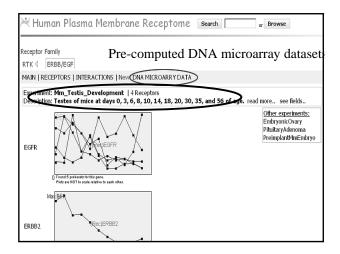
 $E2c\ (early\ two-cell),\ M2c\ (middle\ two-cell),\ L2c\ (late\ two-cell),\ 4c\ (four-cell),\ 8c\ (eight-cell),\ 16c\ (sixteen-cell),$

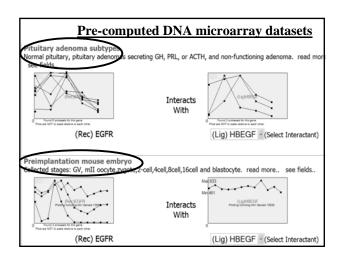
 $Ebl\ (Early\ blastocyst),\ Mbl\ (Middle\ blastocyst),\ Lbl\ (Late\ blastocyst).$











Selection of research topics: -Literature survey (PubMed, Google, Google Scholar, ClusterMed) -From one model to another (taking advantage of the human model) -New technical approaches -From expression to functions (Bioinformatic approaches) -Scientific fashion vs new paradigm -Physiological findings vs pharmacological results (importance of endogenous actions) -Applied research vs. pure research

Image Data Integrity and Standards

No specific feature within an image may be enhanced, obscured, moved, removed, or introduced.

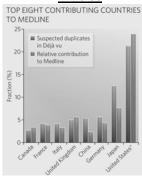
Adjustments of brightness, contrast, or color balance are acceptable if they are applied to the entire image and as long as they do not obscure, eliminate, or misrepresent any information present in the original.

The grouping of images from different parts of the same gel, or from different gels, fields, or exposures must be made explicit by the arrangement of the figure (e.g., dividing lines) and in the figure legend.

Deviations from these guidelines will be considered as potential ethical violations. Authors should be aware that they must provide original images when requested to do so.

<u>Molecular Endocrinology</u> has begun beta testing RIGOUR, a new product being used by Cadmus Communications. Randomly selected manuscripts accepted for publication will undergo image integrity analysis to determine whether figures have been manipulated using techniques such as image deletion, image duplication, and healing brush tool application.

<u>Using ETBlast Searches to Identify Duplicated</u> <u>Articles</u>



Déjà vu Database: A study of scientific publication ethics.

Preparation of Manuscripts for Biomedical Journals

Scientific writing: clarity of the thinking process is more important than English writing

Original discoveries (or using new techniques) of major importance to different fields

Important discoveries to a particular field of research (or using a new experimental approach) $\,$

 $\label{lem:expansion} \textbf{Expansion and confirmation of existing knowledge} \ (\textbf{or accumulation of knowledge}, from quantitative to qualitative changes)$

Good luck	
on your research projects and	
manuscript submission!	